Binkley



MANORWOOD ——HOMES—

Table & Contents

2MC3601-X 2M3602- X 2M3601- X	Binkley 1 Binkley 3 Binkley 2 Binkley 2 Photos	3252 3264 3254	1596 1752 1674	Pg. 4 Pg. 5 Pg. 6 Pg. 7
3M3601-R	Binkley 4	4156	1852	Pg. 8
6M3601-R	Binkley 5	2848/34	2206	Pg. 9
2M3604-R	Binkley 6	3663/4	1864	Pg. 10
3M3603-X	Binkley 7	3268	2097	Pg. 11







Precision Cut and Dadoed Construction Fastened and Hot Glued - Ensures a Long Lasting and Square Cabinet Box

3/4 Overlayed Cabinet Doors & Drawer - Limited Exposure of Cabinet Stiles

3/4" Thick Shelving with Finished Edges - Prevents Warping of Shelves

Base and Wall Cabinet Adjustable Shelving - Fit Your Lifestyle

3/4" Face Frames - Durable and Securely Holds Fastners for Long Lasting Use

Pocket Screws - Ensure a Strong and Square Frame

Dove-Tail Constructed Drawers - Superior Drawer Strength

Undermount Soft Close Drawer Guides

Concealed and Recessed Hinges - Superior Door Strength

Recessed Toe Kick - Work at Counters with Ease

No Exposed Hanging Cleats- More Storage and Cleaner Look





Rustic Elm Mission Flat Panel

Barnwood Oak Mission Flat Panel



White Mission Flat Panel



Shadow Grey Mission Flat Panel



KCMA Testing

- Overhead Cabinets Rated to 500 pound Capacity
- Drawers Opened 28,000 Times with Weight - Cabinet Doors Opened 25,000 Times
 - Extreme Testing of Cabinet Finish

Evermore Custom Cabinets endure a series of rigorous tests, measuring structural integrity Cabinet doors, drawers and even the finish are tested before earning the KCMA Cabinet Certification.

Visit www.KCMA.org for more information

Optional

4'x6' Walk-In

Tile Shower

2MC3601-X 3252

Style: Cape

Square Feet: 1596 - 1st Floor

830 - 2nd Floor

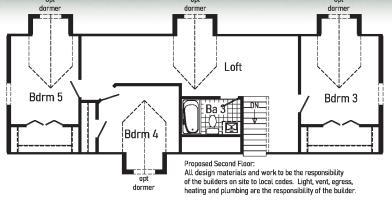
Bedrooms: 5 Bathrooms: 3

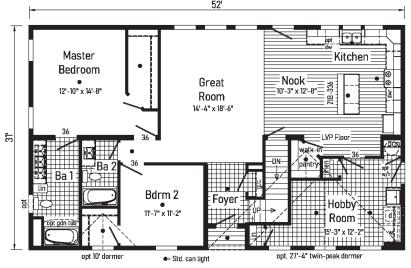
Optional Features:

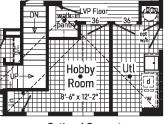
- 6' Cape Dormer
- 27'4" Twin Peak Dormer
- 12"Dormer
- Window in Gable End
- Shake Siding Accent
- Window Lineals
- Prairie Window Grids
- Corbels
- Upgraded Front Door
- Sidelite
- Dutch Eaves

Features On-Site by Others:

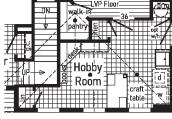
- Garage
- Gutters and Downspouts





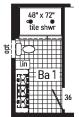


Optional Separate Hobby Room

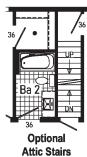


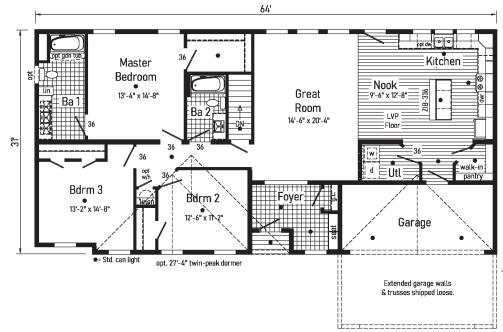
Optional Hobby Room Desk, Craft Table & Cabinetry





Optional 4'x6' Walk-In Tile Shower





2M3602-X 3264

Style: Ranch or Cape Square Feet: 1752 Bedrooms: 3 Bathrooms: 2

Optional Features:

- 27'4" Twin Peak Dormer
- Vertical Siding
- Shake Siding Accent
- Window Grids
- Window Lineals
- Corbels
- Dutch Eaves
- Upgraded Front Door

Features On-Site by Others: - Garage



2M3601-X 3254

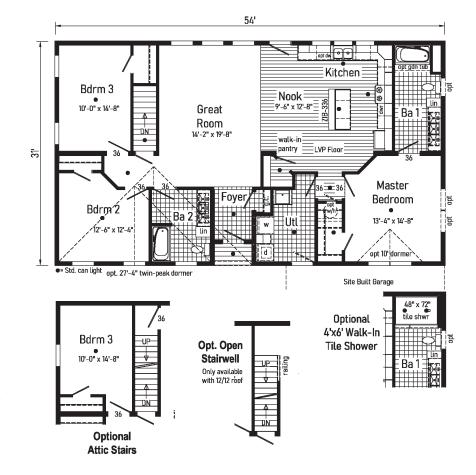
Style: Ranch or Cape Square Feet: 1674 Bedrooms: 3 Bathrooms: 2

Optional Features:

- 27'4" Twin Peak Dormer
- 9/12 Roof
- 6' Cape Dormer
- Shake Siding Accent
- Upgraded Front Door
- Sidelite

Features On-Site by Others:

- Garage
- Gutters and Downspouts









Binkley 2







Scan to Watch Video!





3M3601-R 4156

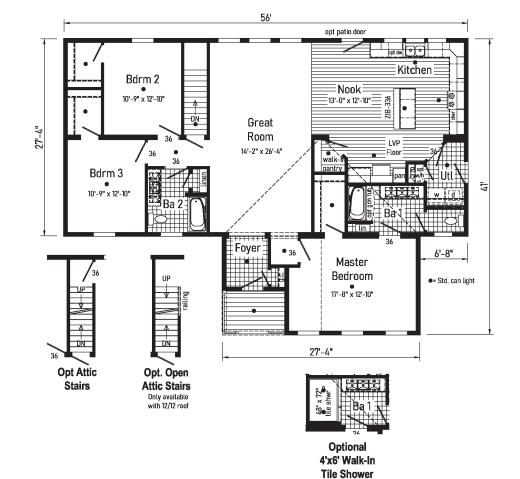
Style: Ranch or Cape Square Feet: 1852 Bedrooms: 3 Bathrooms: 2

Optional Features:


- Vertical Siding
- Shake Siding Accent
- Dormer Window
- Prairie Window Grids
- Window Lineals
- Upgraded Front Door

Features On-Site by Others:

- Garage
- Gutters and Downspouts







Activity

Room

15'-6" x 12'-2"

6M3601-R 2848/34

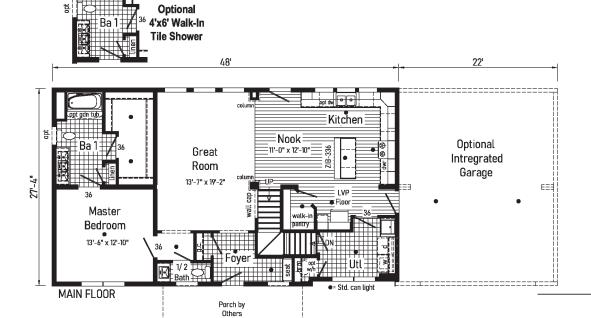
Style: 2-Story Square Feet: 2225 Bedrooms: 3-4 Bathrooms: 2.5

Optional Features:

- Flush Dormer
- Window Lineals
- Window Grids
- Clay Trim Package
- Shake Siding Accent
-- Upgraded Front
Door
- Sidelite
- 2 Porch Lights

Features On-Site by Others:

- Garage - Covered Porch - Gutters and Downspouts



Bdrm 2

SECOND FLOOR

opt 22' dorme



2M3604-R 3663/4

Style: Ranch or Cape Square Feet: 1864 - 1st Floor

980 - 2nd Floor

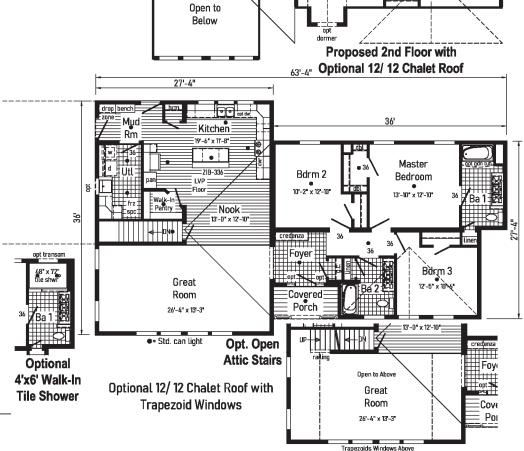
Bedrooms: 3 Bathrooms: 2

Optional Features:

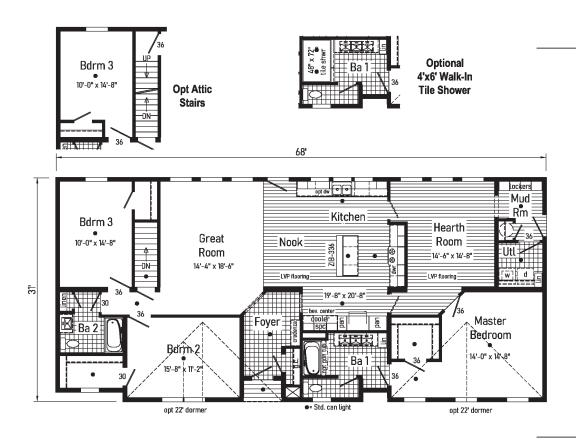
- -12/12 Roof Pitch
- 6' Cape Dormer
- Chalet Trapezoid Windows
- Shake Siding Accent
- Window Lineals
- Clay Trim Package
- Upgraded Front Door
- Window Grids

Features On-Site by Others:

- Garage
- Gutters and Downspouts







2M3603-X 3268

Style: Ranch Square Feet: 2097 Bedrooms: 3 Bathrooms: 2

Optional Features:

- 6' Cape Dormers
 - 22' Dormers with
 Shake Accent
 - Upgrade Front Door
 and Lineals

Features On-Site by Others:

- Garage - Gutters and Downspouts

Binkley





State Route 38 Emlenton, PA 16373 724-867-0189 www.manorwoodhomes.com





Connect with Us!







